

WENDELBO

CAMPO

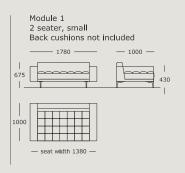
DESIGN BY

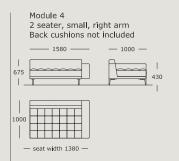
WENDELBO

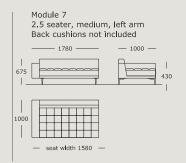


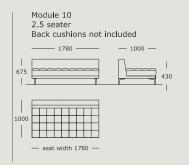
TECHNICAL SPECIFICATION	5 . 690 mm . 430 mm . 430 mm .
STRUCTURE INTERIOR	Frame made of solid wood, steel and MDF with nozag spring system.
STRUCTURE PADDING	High resilient, variable density, polyurethane foam.
SEAT CUSHION	High resilient foam & downtop.
BACK	High resilient, polyurethane seat cushion with a wrap of fiber-fill and bufton tufted surface.
COVER	Loose.
LEGS	Black powder coated aluminum legs.
MAINTENANCE	We recommend shaking and fluffing-up the cushions regularly to maintain the shape. This should be done after removing the cushions from the structure for improved air circulation. For maintenance of fabric and leather, please contact your retailer.

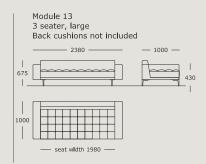
CAMPO

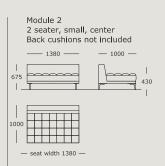


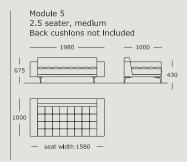


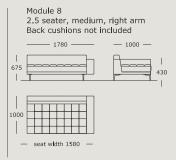


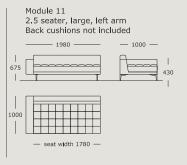


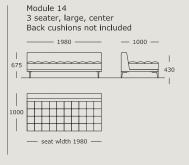


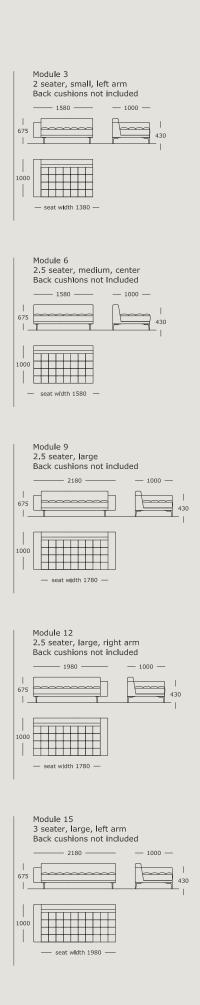




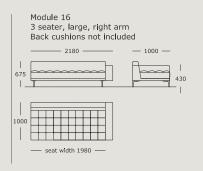


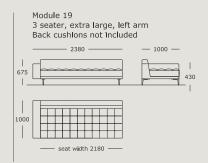


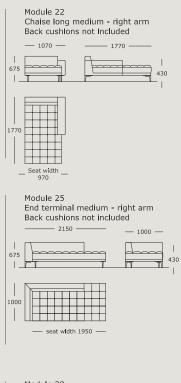


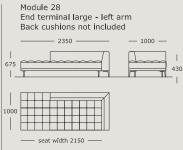


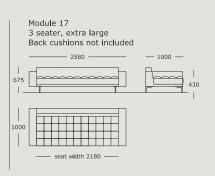
CAMPO

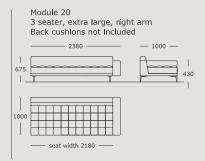


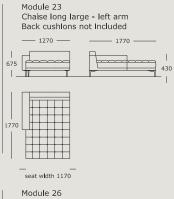


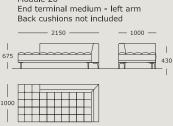




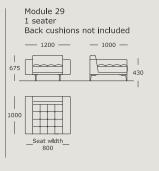


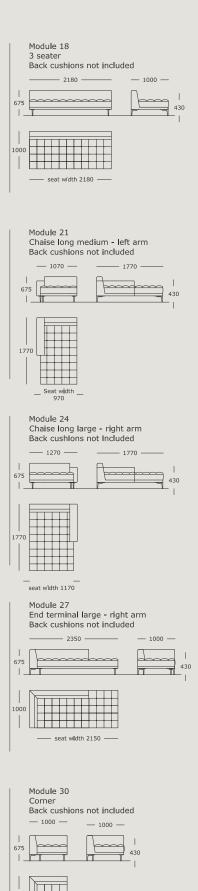






— seat width 1950 —

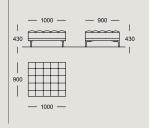




1000



Module 31 Stool, large



Module 32 Stool, medium

